Regional Rheumatic pain syndrome

Juxtaarticular disorders

Periarthritis

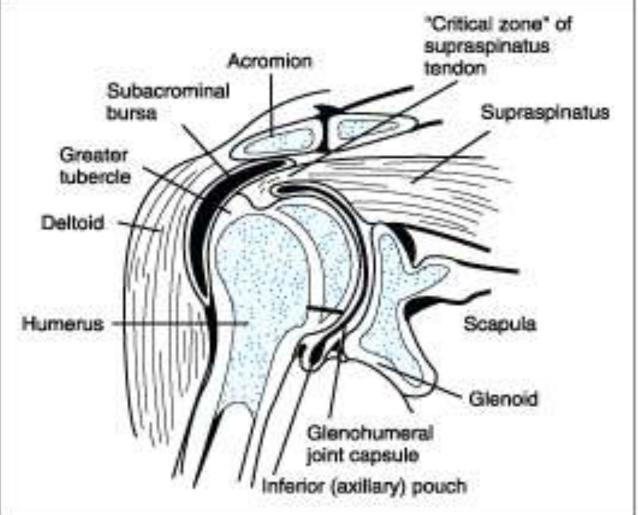


- Bursitis
- Tendinitis and tenosynovitis
- Enthesitis
- Entrapment neuropathy
- Capsulitis

Nonarticular musculoskeletal pain

- Tendinitis
- Enthesopathies
- Bursitis
- Myalgias
- Strain/sprain
- Myofascial pain
- Fibromyalgia

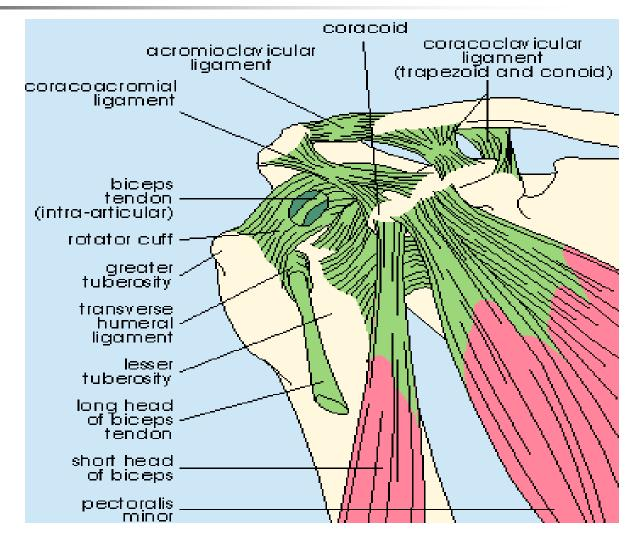




Rotator cuff tendinitis

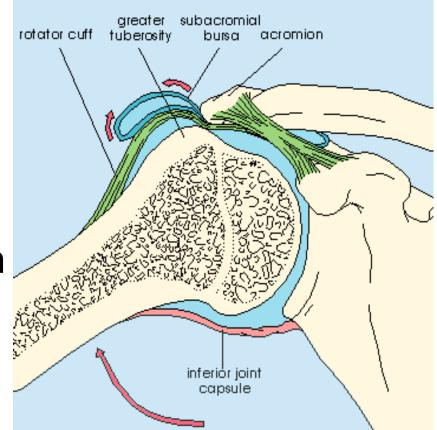
Rotator cuff

function



Rotator cuff tendinitis

- Impingement syndrome
- Frequency
- Causes
- Symptoms
- Physical examination
- Diagnosis
- Treatment

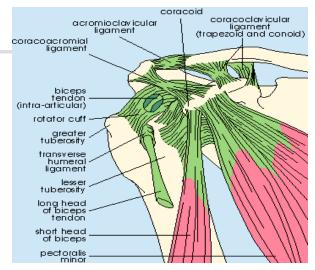


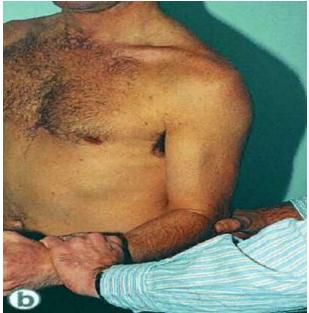
Rotator cuff tear

- Causes
- Symptoms
- Physical examination
- Diagnosis
- Treatment

Bicipital tendinitis

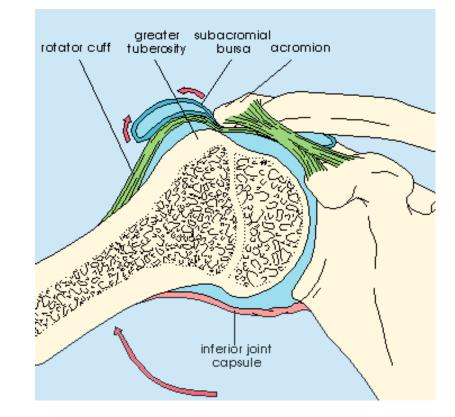
- Causes
- Symptoms
- Physical exa.
 Yergason's test
- Diagnosis
- Treatment





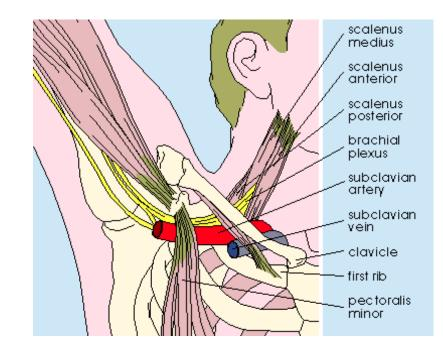
Adhesive Capsulitis

- Causes: DM,Mi,CVA
- Symptoms
- Physical exa.
- Diagnosis
- Treatment
- course



Thoracic outlet syndrome

- Definition
- Causes
- Symptoms neurologic vascular
- physical exa.
 Adson test
- Diagnosis: X-Ray EMG MRI



Thoracic outlet syndrome

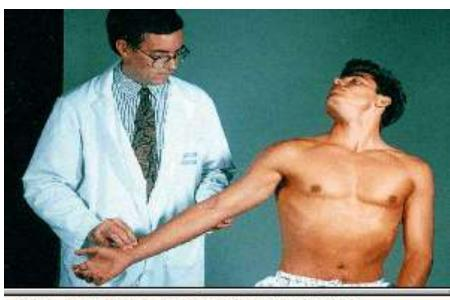
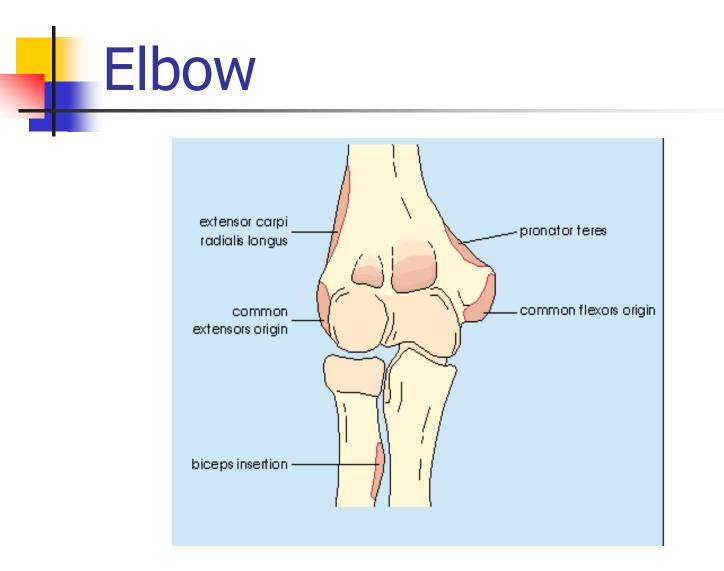


Fig. 19.3 The Adson maneuver. The patient inhales deeply, extends the neck fully and turns the head to the side being examined. This tests for compression in the scalene triangle and is positive if there is a diminution in the radial pulse.



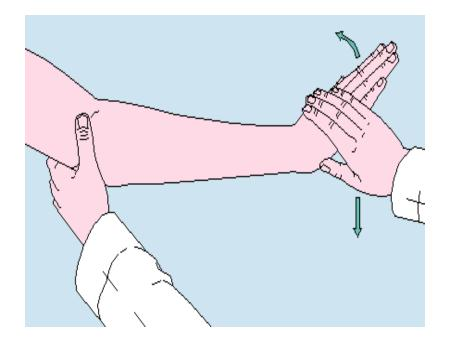
Olecranon Bursitis

- Causes
- Symptoms
- Diagnosis
- Treatment



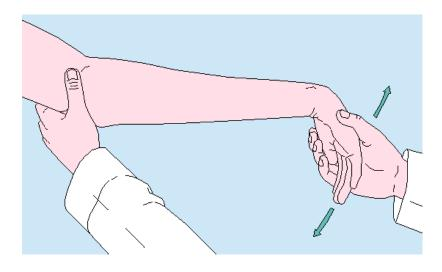
Tennis Elbow

- Causes
- Symptoms
- Physical Exa.
- Diagnosis
- Treatment



Golfer's Elbow

- Causes
- Symptoms
- Physical Exa.
- Treatment





Synovial cyst and Ganglion

- Definition
- Causes
- Symptoms
- Treatment





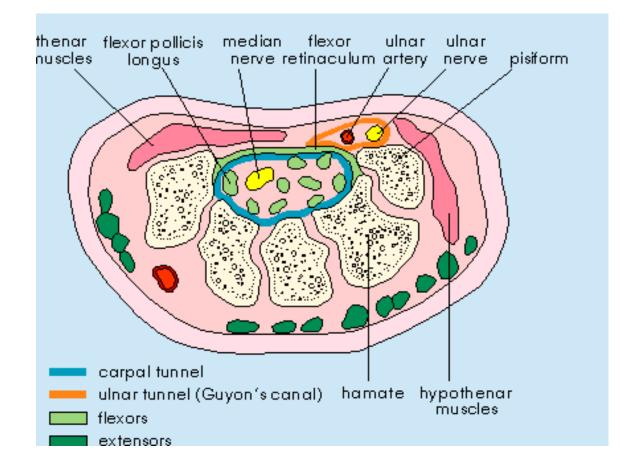
De Quervain's Tenosynovitis

- APL,EPB
- Causes
- Symptoms
- Physical Exam.
 Finkelstein test
- Treatment

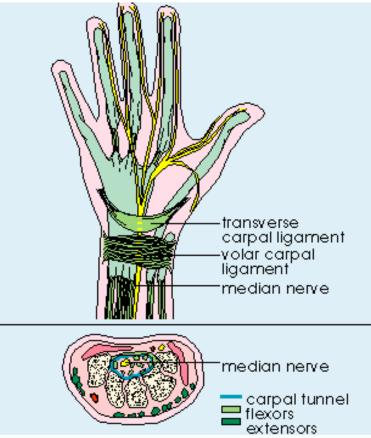




Carpal Tunnel







Carpal Tunnel Syndrome

- Causes: pregnancy,trauma,synovitis, hypothyroidism,acromegalia,DM
- Symptoms
- Physical Exam. Phalen's sign Tinel's sign
- Diagnosis:NCV
- Treatment

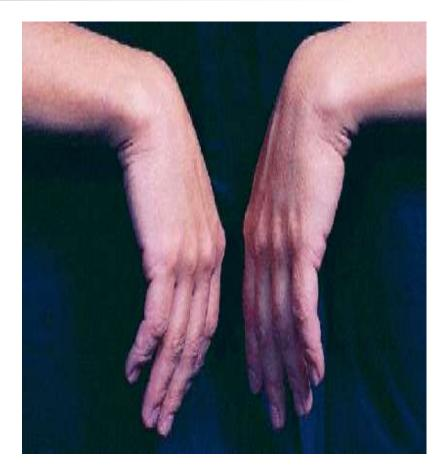












Dupuytren's contracture

- Definition
- Causes:familial, alcoholism,epilepsy, diabetes
- Treatment

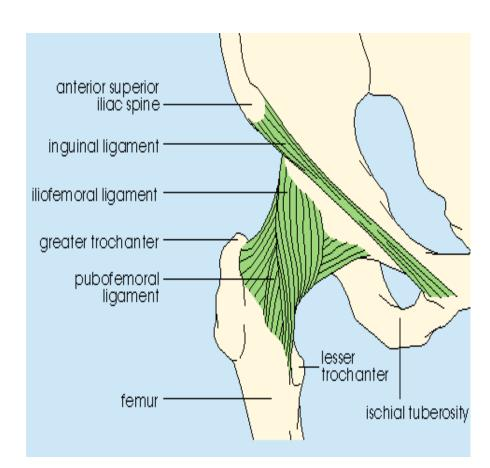


Tietze's syndrome&costochndritis

- Definition
- Age<40</p>
- Usually one joint
- Costochonral joint 2&3
- Causes
- Differential Diagnosis
- Treatment

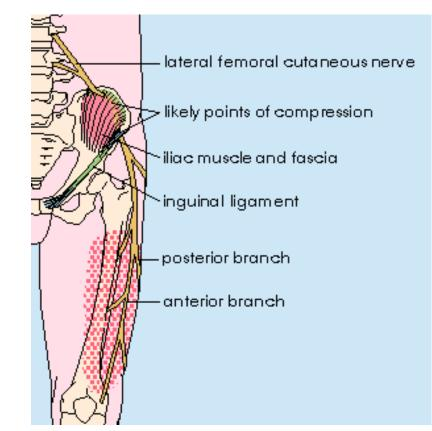
Trochanteric Bursitis

- Definition
- Symptoms
- Physical exam
- Diagnosis
- Treatment



Meralgia Paresthetica

- Lateral Femoral cutaneous nerve (L2-L3)
- Causes: Diabetes,pregnancy, obesity,trauma
- Symptoms
- Physical exam
- Diagnosis

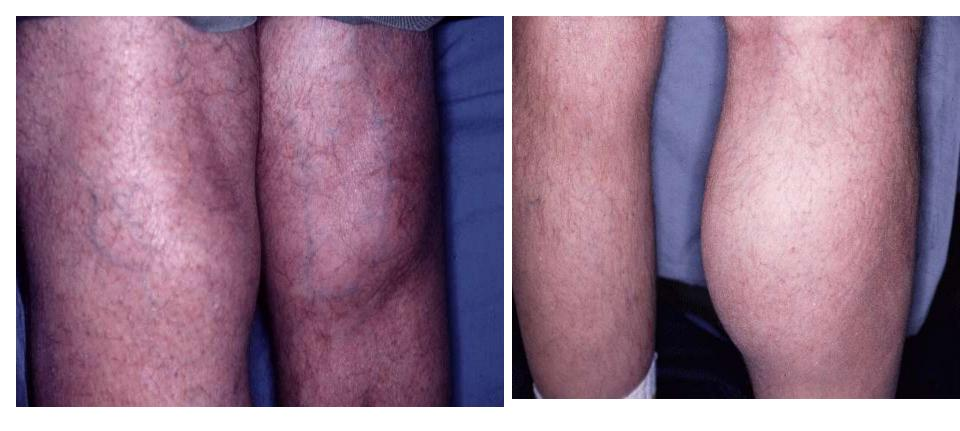


Baker's Cyst(popliteal cyst)

- Definition
- Causes: RA, OA
- Symptoms
- Rupture
- Diagnosis
- Treatment

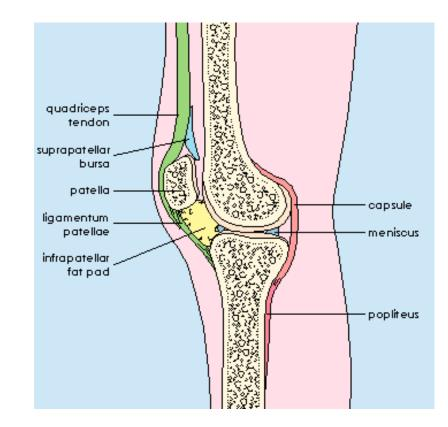






Anserine Bursitis

- Sartorius, Gracilis,
 Semitendinosus
- Causes
- Symptoms
- Diagnosis
- Treatment



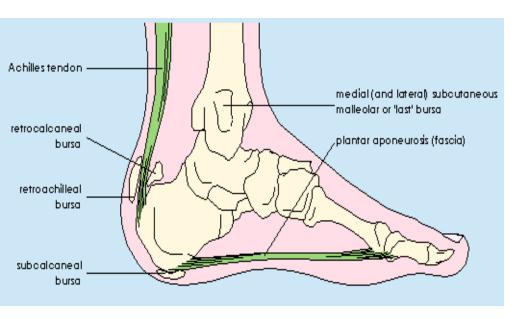
Prepatellar Bursitis

- Housemaid's knee
- Causes
- Treatment



Achill's tendinitis

- Causes
- Symptoms
- Treatment





Reflex sympathetic dystrophy syndrome(RSDS)

- Causalgia, Algoneurodystrophy, Sudeck's atrophy, Complex Regional Pain Syndrome
- Symptoms:Sever pain,Tenderness,Allodynia, Hyperpathia, Swelling,vasomotor changes,
- Three stages

First stage:acute

Second stage:dystrophic

Third stage: Atrophic







RSDS Pathogenesis

- Causes:Trauma,Peripheral nerve injury, CVA, Mi,Neoplasm,Drugs
- Pathogenesis poorly understood
- Sympathetic hyperactivity

RSDS Diagnosis

- Lab. tests
- X-Ray:Patchy osteoporosis
- Scintigraphy

Reflex sympathetic dystrophy: osteopenia, wrist (radiograph)



Reflex sympathetic dystrophy: hands (bone scan)



RSDS Treatment

- Etiologic treatment
- Analgesic
- NSAIDs
- Corticosteroids
- Calcitonin
- Beta blocker

Fibromyalgia

Fibromyalgia is a commonly encountered disorder characterized by widespread musculoskeletal pain, stiffness, paresthesia, nonrestorative sleep, and easy fatigability along with multiple tender points which are widely and symmetrically distributed.

Epidemiology

- Sex: predominantly women
- Age: mainly in young women
- Prevalence:

Female: 3.4% Male : 0.5% Rheumatology clinics:20%

Pathogenesis

- Disturbed sleep
- Low levels of serotonin metabolites in CSF

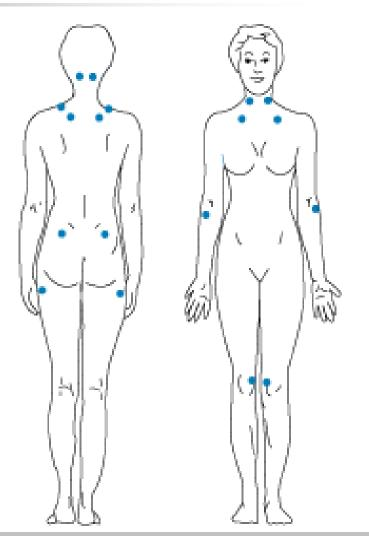
Clinical Manifestations

- Chronic widespread pain
- Fatigue
- Sleep diturbance
- Stiffness
- Paresthesias
- Irritable bowel syndrome

- Raynaud's phenomenon
- Depression
- Anxiety

Fibromyalgil Diagnosis

Lab. Tests: normal





- Widespread Pain
- 11 tender point

Fibromyalgia Treatment

- Body Exercise
- NSAIDs
- Antidepressant